
ORIGAMI 7236 ORIGINAL SERIES

72" x 36" x 22"

The traditional Japanese art of folding paper into symbolic shapes is the inspiration behind the Origami Collection, which stands out for its clean lines and versatility.



MODEL	тми	тив
4" deck	BOOSRI00T-XX	BOOSRI00N-XX
2" deck	BOOSRI20T-XX	BOOSRI20N-XX
Slim deck	BOOSRI10T-XX	BOOSRI10N-XX

THERMOMASSEUR (TMU) Hydro-thermo massage • Air jet system	\$
Jets	42
1 heated backrest	Included
MiaPlus® Control	Included
BU-Touch Control Application BUTOUCH	\$
Geysair®	Included
AromaCloud®* BAROMAC	\$
Illuzio Chromatherapy BCHRO6	\$
2 nd heated backrest (WTS-1 zone) BSHB	\$

TUB Soaker	\$
AromaCloud [®] * BAROMAC	\$
Illuzio Chromatherapy BCHRO6	\$
WarmTouchShell [®] BWTS	\$
DOT control	Included with therapy
2 nd WarmTouchShell® BWTS2	\$

FEATURES Installation type

Installation type		Undermount & Alcove (3 walls): 2"	
No. of bathers	**	Imp. gallons	54
US gallons	64		
STANDARD COLOR			
White 01 Biscuit 02			Included

Drop-in: 1/2", 2" & 4"

OPTIONS (UPCHARGE APPLICABLE)			
FINISH			
UltraVelour Matte Finish (White only) BVEL		\$	
WASTE & OVERFLOW	16" x 35" BOVER16-XX	INTE- GRATED BOVERIN-XX	
Chrome 07	\$	\$	
White 01, Biscuit 02	\$	\$	
Brushed Nickel 09, Polished Nickel 10	\$	\$	
Oil-rubbed Bronze 11	\$	N/A	
Matte Black 19, Satin Brass 18	N/A	\$	
SKIRT (2" deck only)	MULTIFIT BSMUL-XX	SJ-1 BSJ1-XX	
White 01, Biscuit 02	\$	\$	
TILE FLANGE (with 2" deck only) (specify front or back)			
Ordered with bath (not installed) BTILEN		\$	
Factory-installed. Front BTILEF, Back BTILEB, Special installation BTILEO		\$	
IF REQUIRED BY CONSTRUCTION CODE			
Brass waste & overflow kit** BDRCOB		\$	
Brass waste kit** BDRCB		\$	
16" x 35" Cable driven brass waste & overflow kit $\ensuremath{BOVERBR-XX}$		\$	

Don't forget to indicate the deck height (1/2", 2" or 4").
 Slim deck are available for Drop-in installation only.
 * The AromaCloud[®] is built into the deck (factory installed).
 ** When ordered with integrated waste & overflow.

TOTAL PRICE



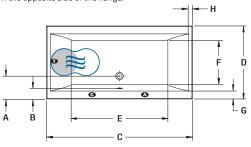
\$

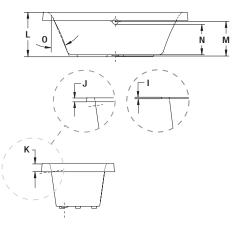




INSTALLATION

 When tile flange is added, the AromaCloud[®] will automatically be installed on the opposite side of the flange.





LETTER	DESCRIPTION	MEASURE
A	Outside edge to center drain	11 1/4"
В	Outside edge to overflow	4 5/8"
с	Total length (with slim deck height) Total length (with 2" deck height) Total length (with 4" deck height)	71 1/4" 71 5/8" 72"
D	Total width (with slim deck height) Total width (with 2" deck height) Total width (with 4" deck height)	35 1/4" 35 5/8" 36"
E	Bathing well length	48 1/8"
F	Bathing well width	22"
G	Deck width	4 3/8"
н	Deck width at backrest ends	1 3/4"
I	Height from bottom of deck to top deck	1/2"
J	Height from bottom of deck to top deck	2"
к	Height from bottom of deck to top deck	4"
L	Height from bottom of bath to top deck	22"
м	Height from drain to center of overflow	17 5/8"
N	Maximum water level	16"
0	Slope of backrests	24°

AromaCloud[®] position

Control position when factory-installed (Mia® or DOT)

Turbine position (TMU)

Indicates heated backrest (TMU)

Indicates WarmTouchShell® position (TUB)

TECHNICAL SP	PECIFICATIONS		
Hot water supply required	Should be 70% of water capacity of TUB or greater.	Cutting template	# 90000047
supply required	Access to the pump must be at least 18" x 22". Standard connection is 20 A. 120 V, 60 hz, dedicated line with a Ground-Fault Circuit Interrupter (GFCI). For any additional option, a second line is	Approx. shipping weight	137 lbs
Turbine		Turbine power	550 W
	needed 15 A. 120 V, 60 hz, dedicated line with a GFCI. Air vent necessary: 2" x 4" minimum.	Air heater	600 W
Others	 The GEYSAIR must always be accessible and connected to the hot water supply (provide access). Optional tile flange with 2" deck height only (specify front or back). 	WARRANTY	
Our products must be installed by certified professionals only and according to our Owner's Manual as well as federal, provincial/state and local building codes and regulations (www.bainultra.com/documentation/documentation).		Controls-LED-Geysair*	5 years
		Bath & turbine*	20 years

* Some restrictions apply | www.bainultra.com/warranty



The specifications shown indicate the outer edge dimension and the inside bathing capacity dimension measured at air jets' height. The manufacturer accepts a 1/4" [0.64 cm] variance. There are variations on each product and specifications are subject to change as we improve upon our product as required. The dimensions needed for site preparation and structure building will differ. BainUltra* assumes no responsibility for preparatory work done prior to the product being on site.

4" deck